Charter Petition Webinar Series

Part III Operations May 3, 2011 Charter Schools Division

Greg Wickersham, Education Program Specialist Morgan Felts, Petition Review Specialist Terence Washington, Fiscal Analyst



Dr. John D. Barge, State School Superintendent "Making Education Work for All Georgians" www.gadoe.org

5/3/2011

3



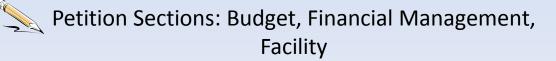
Part I: April 19, 2011
Overview: Petition and Petition Process
Why Charter?: Demonstrating the Need for a Charter
Accountability and SMART Goals
Part II: April 26, 2011
Governance
Legal Requirements
Part III: May 3, 2011
Operations: Budget, Financial Management, and Facilities

Poll: Who's here?

- 1. What type of school are you?
 - A. New start-up charter school
 - B. Conversion of an existing traditional public school
 - C. Renewal of an existing charter
- 2. We are applying to:
 - A. Local board of education
 - B. Georgia Charter Schools Commission
 - C. Don't know
- 3. I am a
 - A. Teacher
 - B. Administrator
 - C. Parent
 - D. Founding board member
 - E. Other

Financial Operations

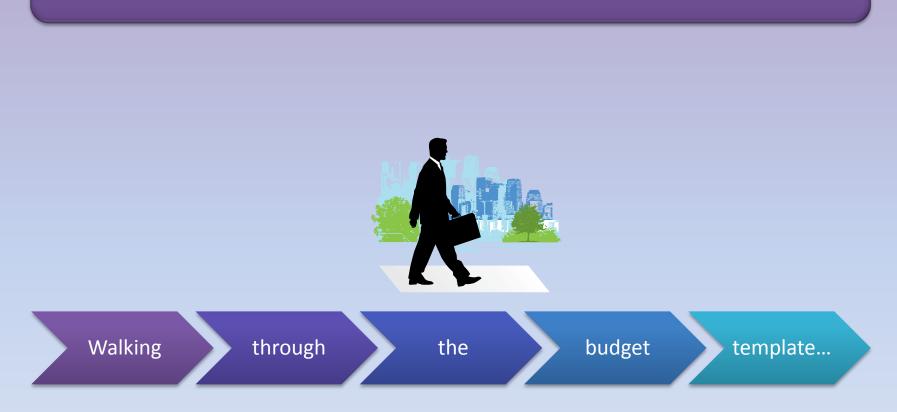




Pre-Quiz







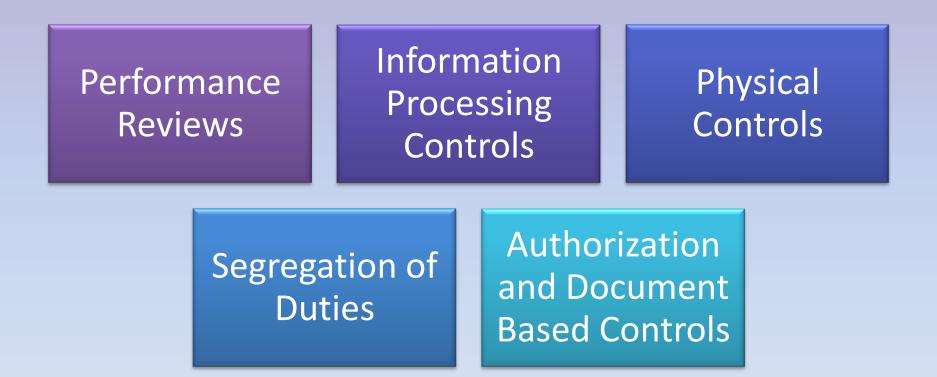
Sample System Allotment Sheet

OFFICIAL					Georgia	State Depai Earnings She			ation										1/20	/2011
School System: 648 - Doug	glas County	,			FY	2011 Amendment					THE	BASIC	UNIT CO	ST IS DEF	INED TO	BE THE	AMOUN	T OF \$2,76	9.20	
			2011 / Allenanien	<pre><> [</pre>				ı												
1	Ea	rnings (\$)	<> Grades K-12>																	
DIRECT INSTRUCTIONAL COST	FTE	SALARY	OPERATING		LESS LOCAL 5 MILLS	STATE FUNDS	Teacher	Subj. Spec	Couns.	Tech. Spec										
Kindergarten Pgm	1,515	8,019,593	95,084	8,114,677	1,300,769	6,813,908	101.00		3.28	1.38										
Kindergarten Early Intr Pgm	210	1,437,868	13,180	1,451,048	232,600	1,218,448	19.09		0.45	0.19										
Primary Grade(1-3) Pgm	4,829	20,047,587	340,483	20,388,070	3,268,172	17,119,898	284.06	14.00	10.45	4.39										
Primary Grd Early Intrv(1-3) Pgm	492	3,055,264	34,703	3,089,967	495,316	2,594,651	44.73	1.43	1.06	0.45										
Upper Elementary Grd(4-5) Pgm	2,852	9,034,841	156,928	9,191,769	1,473,425	7,718,344	124.00	8.27	6.17	2.59										
UppElem Grd Early Intrv(4-5)	536	3,327,372	29,496	3,356,868	538,100	2,818,768	48.73	1.55	1.16	0.49										
Middle Grade(6-8) Pgm	111	348,738	6,127	354,865	56,884	297,981	4.83	0.32	0.18	0.10										
Middle School(6-8) Pgm	4,707	16,710,152	259,003	16,969,155	2,720,126	14,249,029	235.35	13.64	7.54	4.28										
High School Gen Educ(9-12)	5,471	16,433,564	537,272	16,970,836	2,720,396	14,250,440	237.87		13.68	4.97										
Vocational Lab(9-12) Pgm	1,409	4,821,432	440,747	5,262,179	843,518	4,418,661	70.45		3.52	1.28										
Students with Disab Cat I	161	1,299,019	37,605	1,336,624	214,259	1,122,365	20.13			0.15										
Students with Disab Cat II	107	1,061,118	12,408	1,073,526	172,084	901,442	16.46			0.10										
Students with Disab Cat III	753	9,694,623	142,177	9,836,800	1,576,822	8,259,978	150.60			0.68										
Students with Disab Cat IV	142	3,041,507	57,799	3,099,306	496,813	2,602,493	47.33			0.13										
Students with Disab Cat V	123	989,728	49,929	1,039,657	166,655	873,002	15.38			0.11										
Gifted Student Category VI	963	5,198,577	82,347	5,280,924	846,523	4,434,401	80.25			0.88										
Remedial Education Pgm	186	804,708	7,814	812,522	130,246	682,276	12.40			0.17										
Alternate Education Pgm	294	1,460,868	16,178	1,477,046	236,768	1,240,278	19.60		2.94	0.27										
Eng.Spkrs.of Other Lang.(ESOL)	145	1,335,852	6,097	1,341,949	215,112	1,126,837	20.71			0.13										
Spec Ed. Itinearant				0	0	0														
Spec Ed. Supplemental Speech				12,131	1,945	10,186						Acot				d Positio		1.6.0	Ed	Media
TOTAL DIRECT INSTRUC.	25,006	108,122,411	2,325,377	110,459,919	17,706,533	92,753,386	1,552.97	39.21	50.43	22.74	Supt.	Asst Supt	Prin.	Asst Prin.	Secty.	Accnt.	VT/SW	Psych.	tr (Center
INDIRECT COST																				
Central Admin		2,584,145	384,834	2,968,979	475,922	2,493,057					1.00	6.00			1.00	1.00	10.10	10.10 11	.25	
School Admin		5,955,068	175,331	6,130,399	982,692	5,147,707							34.00	40.57	49.71					
Facility M & O			7,451,436	7,451,436	1,194,452	6,256,984														
Sub Total (INDIRECT CO	OST)	8,539,213	8,011,601	16,550,814	2,653,066	13,897,748					1.00	6.00	34.00	40.57	50.71	1.00	10.10	10.10 11	.25	
MEDIA CENTER PGM.		2,721,035	349,597	3,070,632	492,217	2,578,415														42.6
20 DAYS ADDITIONAL INSTRUC	TION	958,954		958,954	153,719	805,235														
STAFF & PROFESSIONAL DEV				594,915	95,364	499,551														
MIDTERM HOLD HARMLESS																				
Amended Formula Adjustme	ent					(16,328,171)														
Charter System Adjustment																				
QBE FORMULA EARNINGS		120,341,613	10,686,575	131,635,234	21,100,899	94,206,164	1,552.97	39.21	50.43	22.74	1.00	6.00	34.00	40.57	50.71	1.00	10.10	10.10 11	.25	42.6
CATEGORICAL GRANTS							NOTES	Expend	iture Contro	ols relating	to direct	instructio	nal costs	%2c medi	a center (osts%2	cstaff%2	fprofessiona	d	
Pupil Transportation Pgm (Inc	cludes 111 Dr	ivers and bus re	placement funds	1,630,529		1,630,529	INCILO		ment costs									profession		
of 0)				-		-			ly to nor be							ana on				
Sparsity - Regular				0		0														
Sparsity - Alternative Program	า			0		0														
Sub Total (SPARSITY)				0		0														
Migrant Education				0		0														
			133,265,763		95.836.693															
Education Equalization Funding Grant			7.500.778		7,500,778															
Nursing Services	ng oran			368,388		368,388														
TOTAL STATE FUNDING ON THIS ALLOTMENT SHEET				141,134,929		103.705.859														
Charter Commission Admin - State			11,134,828		103,703,839															
			_																	
Charter Commission Local Revenue						0														
Charter Commission Admin -	Local					0														
ARRA				1,916,720		1,916,720	1													
TOTAL FUNDING ON THIS ALI	OTMENT 6	HEET		143,051,649		105,622,579														

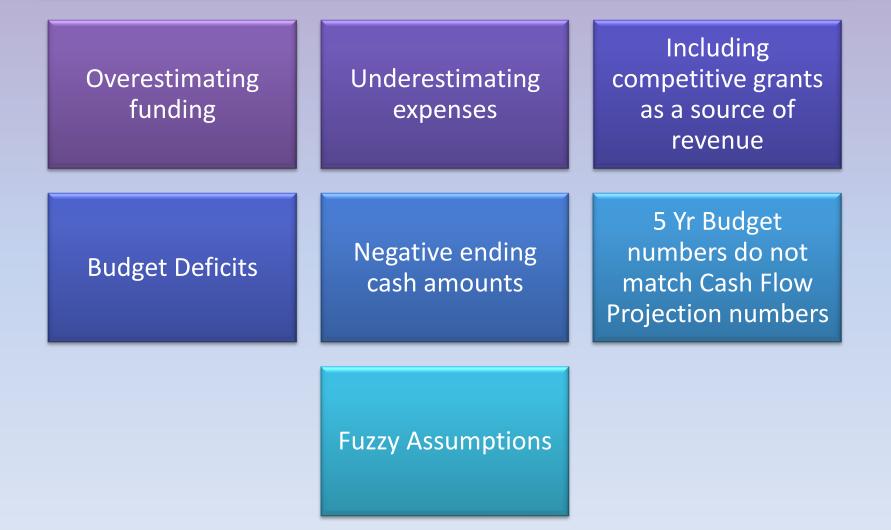
Sample Charter Site Allotment

OFFICIAL					Georgia	State Depai			ation										6/.	24/2010
Earnings Sheet for FY 2011																				
School System: 761 - Atlanta Public Schools FY 11 INITIAL SITE THE BASIC UNIT COST IS DEFINED TO BE THE AMOUNT OF \$2,739.77 School: 1208 - Imagine Wesley International Earned Positions																				
School: 1208 - Imagine Wesley International Academy Charter (Racility> Earnings (\$)>						<		Positions s K-12	>											
							·	Graue	5 N-12											
DIRECT INSTRUCTIONAL COST	FTE	SALARY	OPERATING	QBE EARNINGS	LESS LOCAL 5 MILLS	STATE FUNDS	Teacher	Subj. Spec	Couns.	Tech. Spec										
Kindergarten Pgm	104	486,179	6,527	492,706	229,752	262,954														
Kindergarten Early Intr Pgm	16	96,271	1,004	97,275	45,360	51,915														
Primary Grade(1-3) Pgm	248	889,497	17,486	906,983	422,932	484,051]									
Primary Grd Early Intrv(1-3) Pgm	9	48,267	635	48,902	22,803	26,099														
Upper Elementary Grd(4-5) Pgm	83	227,182	4,568	231,750	108,067	123,683														
UppElem Grd Early Intrv(4-5)	11	58,993	605	59,598	27,791	31,807														
Middle Grade(6-8) Pgm	99	267,906	5,448	273,354	127,467	145,887														
Middle School(6-8) Pgm	0	0	0	0	0	0														
High School Gen Educ(9-12)	0	0	0	0	0	0														
Vocational Lab(9-12) Pgm	0	0	0	0	0	0														
Students with Disab Cat I	0	0	0	0	0	0]									
Students with Disab Cat II	0	0	0	0	0	0]									
Students with Disab Cat III	5	55,614	944	56,558	26,373	30,185]									
Students with Disab Cat IV	1	18,504	407	18,911	8,818	10,093]									
Students with Disab Cat V	0	0	0	0	0	0														
Gifted Student Category VI	0	0	0	0	0	0]									
Remedial Education Pgm	8	29,928	336	30,264	14,112	16,152]									
Alternate Education Pgm																				
Eng.Spkrs.of Other Lang.(ESOL)	0	0	0	0	0	0]									
Spec Ed. Itinearant				0	0	0]									
Spec Ed. Supplemental Speech				0	0	0						Asst		1		d Positio			Sp Ed	Media
TOTAL DIRECT INSTRUC.	584	2,178,341	37,960	2,216,301	1,033,475	1,182,826					Supt.	Supt	Prin.	Asst Prin.	Secty.	Accnt.	VT/SW	Psych.	Ldr	Center
INDIRECT COST																				
Central Admin		38,636	8,987	47,623	22,207	25,416														
School Admin		124,254	4,377	128,631	59,982	68,649														
Facility M & O			174,031	174,031	81,152	92,879														
Sub Total (INDIRECT CO	OST)	162,890	187,395	350,285	163,341	186,944														
MEDIA CENTER PGM.		67,740	8,684	76,424	35,637	40,787														
20 DAYS ADDITIONAL INSTRUCT	TION	21,452		21,452	10,003	11,449														
STAFF & PROFESSIONAL DEV				13,208	6,159	7,049														
MIDTERM HOLD HARMLESS																				
Amended Formula Adjustment																				
Charter System Adjustment																				
QBE FORMULA EARNINGS		2,430,423	234,039	2,677,670	1,248,615	1,429,055														
							NOTES													
							HOTES													
							•													_

Basic Internal Controls



Common Budget Mistakes



CFO Requirement

At the time you submit your petition you should have a highly qualified CFO

> Name the person OR provide details of job qualification and rigorous hiring process

List how their qualifications match state requirements

Useful Links

School System Revenues/Expenditures

 <u>http://app3.doe.k12.ga.us/ows-</u> <u>bin/owa/fin pack revenue.entry form</u>

QBE Reports

 <u>http://app3.doe.k12.ga.us/ows-</u> bin/owa/qbe reports.public menu?p fy=2000

Facilities

Make reasonable rent or mortgage estimates when a facility hasn't been secured

• Provide documentation to support your estimate


Provide all information requested on the application

- Geographic region
- Facility descriptions
- Permits, Certificate of Occupancy and documents of ownership/lease
- Etc.

Questions



Post-Quiz



Charter Schools Division Staff

Louis Erste

Director Tel: (404) 651-8734 Email: lerste@doe.k12.ga.us Tabitha Press Strategic Development Coordinator Tel: (404) 463-6458 Email: tpress@doe.k12.ga.us

Terence Washington Fiscal Analyst Tel: (404) 651-0042 Email: twashington@doe.k12.ga.us

Morgan Felts Staff Attorney Tel: (404) 656-0027 Email: mfelts@doe.k12.ga.us Marissa M. Key

Charter Petition Legal Specialist and Program Manager

Email: mkey@doe.k12.ga.us

Greg Wickersham Education Program Specialist Tel: (404) 463-1196 Email: gwickersham@doe.k12.ga.us

Michelle Hansberry *Program Associate* Tel: (404) 463-4291 Email: mhansberry@doe.k12.ga.us Jackie Clarke-Dodd Administrative Assistant Tel: (404) 657-0515 Email: jclarkedodd@doe.k12.ga.us



Dr. John D. Barge, State School Superintendent "Making Education Work for All Georgians" www.gadoe.org

Georgia Charter Schools Commission Staff

Mark Peevy Director Phone: 404-656-2672 Email: mark.peevy@gcsc.ga.gov

Laura Ingram Lashley Petitions Program Manager Phone: 404-656-2675 Email: laura.lashley@gcsc.ga.gov, Bonnie Stewart Accountability Program Manager Phone: 404-656-2740 Email: bonnie.stewart@gcsc.ga.gov,

Marc Johnson

Program Manager, Partnership and Resource Development

Phone: 404-656-2679

Email: marc.johnson@gcsc.ga.gov,

Samantha Graham Office Manager Phone: 404-656-2671

Email: samantha.graham@gcsc.ga.gov,



Thank you!





Dr. John D. Barge, State School Superintendent "Making Education Work for All Georgians" www.gadoe.org

5/3/2011 20